D N

T

Ι

U

N

NEBRASKA

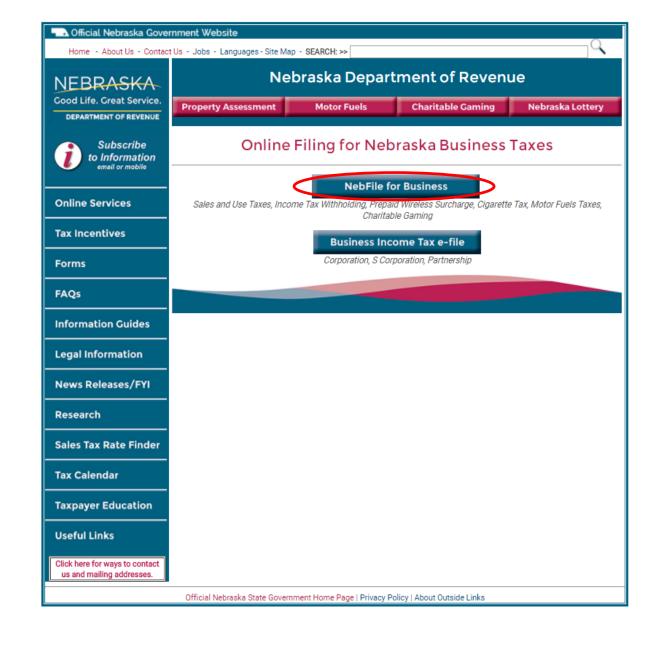
Good Life. Great Service.

DEPARTMENT OF REVENUE

Demonstration of Filing State & Local Sales & Use Taxes (Form 10 – Single Location)

→ Official Nebraska Government Website D Home - About Us - Contact Us - Jobs - Languages - Site Map - SEARCH: >> **Nebraska Department of Revenue** NEBRASKA Good Life. Great Service. E **Charitable Gaming Property Assessment Motor Fuels Nebraska Lottery** DEPARTMENT OF REVENUE Subscribe to Information **Currently Featured** Specific Tax Info **Online Services Online Services** Notice of Probate Filing, Form 32 Business Income Tax Tax Incentives For Individuals Tax Year 2017 Homestead Cigarettes/Other Tobacco Products Exemption - due June 30, 2017 Individual Income Tax Make a Payment **Forms** New Online Business Registration N Use Tax for Individuals Nebraska Affordable Housing Tax File Your Return **FAQs** Occupation Taxes Credit Act FAOs Where's My Refund? Sales and Use Tax Tax Credit for Employing a Member **Information Guides** of a Family that Received Temporary Income Tax Withholding Assistance for Needy Families Legal Information For Businesses Items of Interest School Readiness Tax Credit Act News Releases/FYI Make a Payment Compliance and Enforcement Construction Contractors Report Nebraska Research File Your Return Homestead Exemption **Tax Fraud** How to Start or Close Your Sales Tax Rate Finder Register a Business Nebraska Delinquent Local Government Information **Taxpayer List** Major Legislative Changes Tax Calendar Market-Based Sourcing **Software Developers** Nameplate Capacity Tax **Payment Options** Nebraska Affordable Housing **Taxpayer Education Tax Preparers** Tax Credit Act FAOs · Nebraska Historic Tax Credit Request a New Markets Job Growth **Useful Links Payment Plan** Investment Tax Credit Prepaid Wireless Surcharge Click here for ways to contact us and mailing addresses. Official Nebraska State Government Home Page | Privacy Policy | About Outside Links

- Start at the Department's home page, <u>www.revenue.nebraska.gov</u>.
- Under "Online Services, For Businesses," click on the "File Your Return" button.



Click on the "NebFile for Business" button.

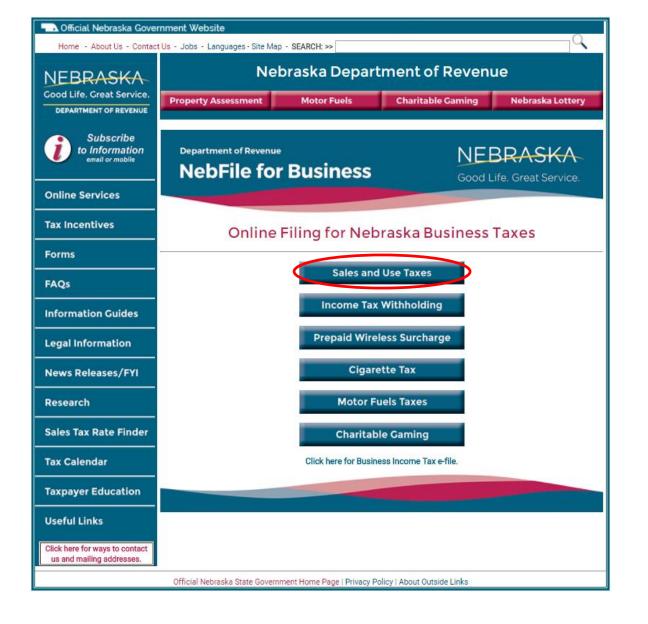
D

Е

N

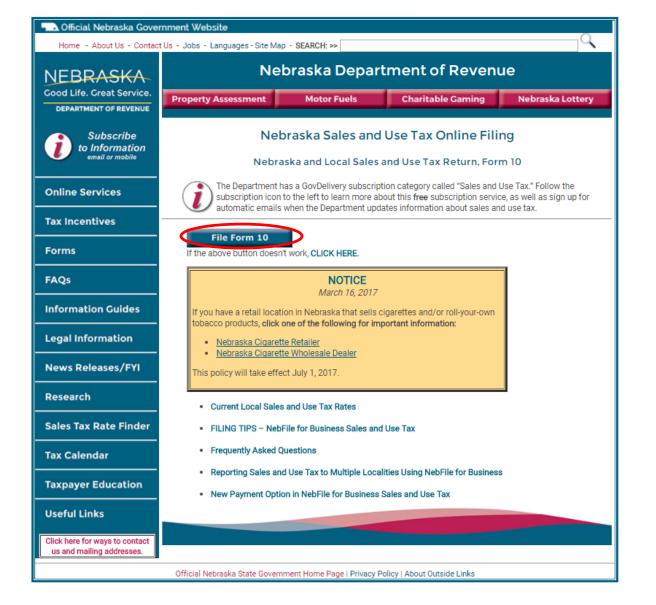
R

D Е M N S R

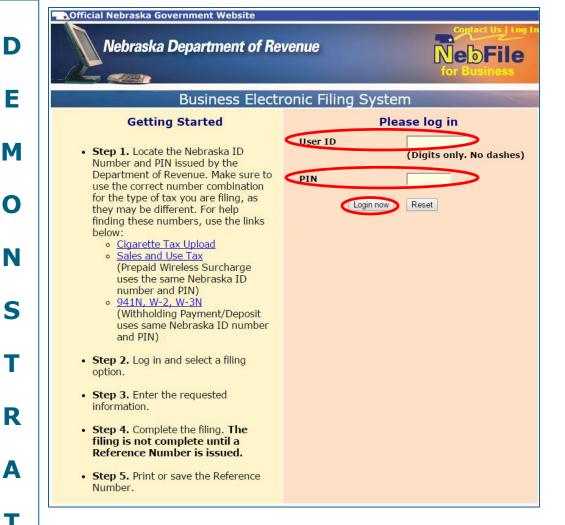


Click on the "Sales and Use Taxes" button.





- This screen contains helpful sales and use tax information links.
- Click on the "File Form 10" button.



- If you are having trouble logging in, click "Log Out" in the upper right corner and start over.
- Make sure you have the correct information.
- Click on the "Login now" button to continue.

- Enter your state sales tax ID number as your User ID.
- Enter your PIN.
 - There are links on the left side of this screen to show you where you can locate your PIN.

NOTE: If you have previously used NebFile, the copy of your return you printed or saved from the last tax period shows your PIN (see next slide). If you do not have a copy of the return and do not know your PIN, contact the Department for help.

- Your Nebfile PIN cannot be reset.
 - Only epay passwords can be chosen and reset, and must be between 8 and 16 characters.
- Businesses have the same User ID for all tax categories. There are different assigned PINs for income tax withholding and sales tax, while there is a self-selected password for epay.

O

Nebraska Department of REVENUE	aska and Local Sale	s and Use Tax Return	FORM 10	• You	ı may rec	eive vour	PIN on a
1 99999	Code Tax Period 1 4/2017	Reference No.: 018002421693 Date Filed: Thu, Jun 27, 2017 11:46:45 AM Scheduled Payment Amount: \$482.51 Scheduled Payment Date: Thu, Jun 27, 2017			•	•	m 10 (circled).
NAME AND LOCATION	Due Date: 05/22/2017	NAME AND MAILING ADDRESS		• If v	ou recent	ly filed a l	Nebraska Tax
ABC COMPANY		ABC COMPANY 555 MAIN STREET				•	a yellow card
555 MAIN STREET SOMEWHERE, NE 99999		SOMEWHERE, NE 99999			·	•	•
,					s mailed v	•	
Check the how if your husiness has no	urmananthy closed, has been sold to	o someone else, or your permit is no longer nee	adad .	per	mit assigr	ning you a	a PIN.
New owners must apply for their own		someone eise, or your permit is no rouger nee					
1 Gross sales and services		1	5,000.00				
Net taxable sales		2	4,357.00				
Nebraska sales tax (line 2 multiple)	lied by .055)	3	239.64				
4 Nebraska use tax		4 143.11					
5 Local use tax from Nebraska Sch	nedule I	5 42.03					\
6 Local sales tax from Nebraska So	chedule I	6	65.35				
7 Total Nebraska and local sales ta		7	304.99				
Sales tax collection fee (line 7 mill per location)	ultiplied by .025; Maximum allo	wed \$75.00	7.62				\
9 Sales tax due (line 7 minus line	8)	9	297.37				
10 Total Nebraska and local use tax	- 0						
11 Total Nebraska and local sales a	Nebraska Department of REVENUE	Your Nebraska Bus	einace T	av Form	e and Accid	aned Filing	Frequency
12 Previous balance with applicable							
received through	The Nebraska Depart	ment of Revenue licensed your	business. Y	our required bi	usiness tax form, fi	iling frequency, a	nd PIN are indicated on this
		ged to file and pay electronical e your Nebraska ID number, ta				income tax with	holding. On all paper filings
		ta and Local Sales and Use Tax	-	Monthly		Annually Ne	LEH DIN
		and Local Business Use Tax R		☐ Monthly		Annually Ne	orne riiv
13 BALANCE DUE (line 11 plus or					_ , ,	_ ′	LEIL DEL
Under penalties of law, I declare that, as a tax the best of my knowledge and belief, it is corre		oraska Prepaid Wireless Surcha	_	☐ Monthly	_ ` ` '	Annually Ne	brile PIN
		ta and County Lodging Tax Re	turn	Monthly		Annually	
Preparer John Doe		a Tire Fee Return		Monthly	Quarterly [Annually	
402-555-11	_	aska Monthly Withholding De	posit	Monthly			
Information Phone Number	Form 941N, Nebi	aska Withholding Return			Quarterly [Annually Ne	bFile PIN
	Form W-3N, Neb	raska Reconciliation of Income	Tax Withh	eld	[Annually Ne	bFile PIN
INTERNET FILI For tax assistance, con	You are required t	o file returns for all previous tax	periods beg	inning with the	e date of your first	transaction. The r	eturns required are
						7-134-1977 Rev. 8-20	015 Supersedes 7-134-1977 Rev. 10-2014

E

M

0

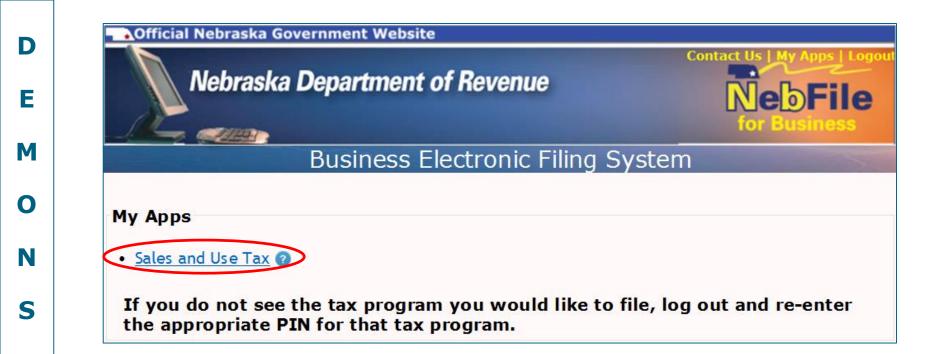
N

S

R

A

0

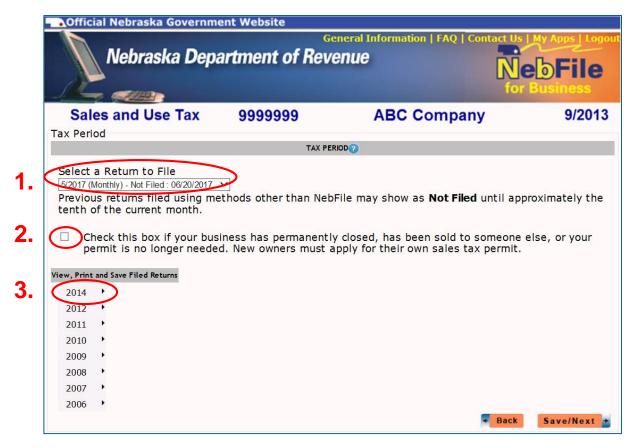


- Each screen of the program contains a **help screen** with additional information. Click on the ? icon to access the help screen.
- Click on the "Sales and Use Tax" link to get started.

O

R

D
E
M
0
N
S
Т
R
A
Т
Ι
0



The Tax Period screen allows you to:

- 1. Select a tax return to complete or file. Any current or delinquent return that has not been filed or processed is available and can be chosen by clicking on the arrow at the end of the box.
- 2. Cancel your Nebraska ID number. If your business has permanently closed or has been sold to a new owner, you must complete and file all returns through the last date your business was open.
- **3. View, print, or save returns** that have previously been e-filed. Mouse over the tax year to show the tax months available (see next slide).

E

M

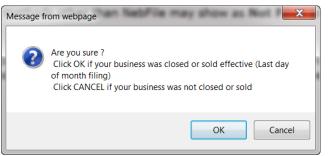
N

S

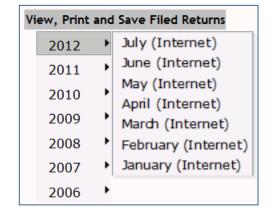
R

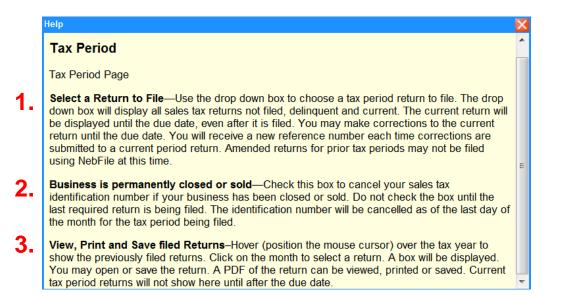
N

Select a Return to File 9/2013 (Monthly) - Not Filed: 10/21/2013 9/2013 (Monthly) - Not Filed: 10/21/2013 nod 8/2012 (Monthly) - Not Filed: 09/20/2012 tenth of the current month.



3.





E

M

0

N

S

R

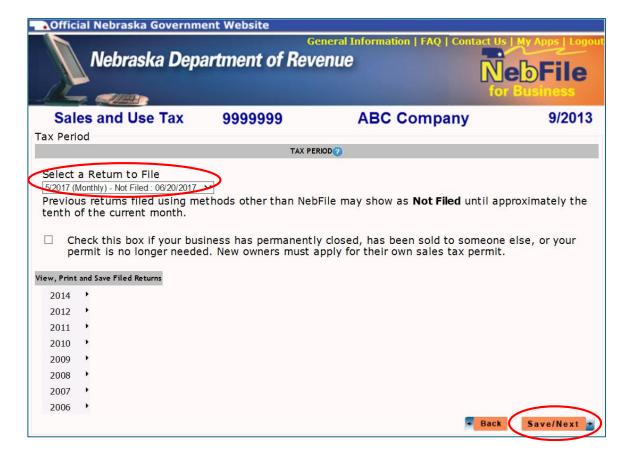
A

T

Ι

O





- Once you have selected a tax period, click the "Save/Next" button to begin filing.
- As you file, use the "Save/Next" button to move forward in the filing process and to be certain the information you have entered is saved.

D E M N S R

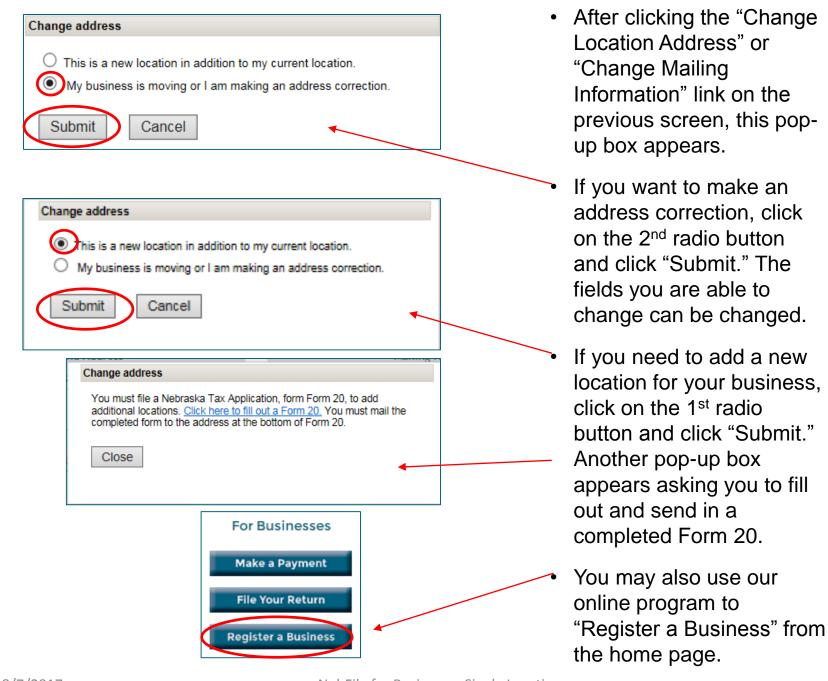
0

N

Official No	braska Governm	ent Website			
N	ebraska Dep	artment of Rev	eneral Information FAQ Conta 'ENUE	NebFile for Business	
Sales a	nd Use Tax	9999999	ABC COMPANY	9/20	13
STA	RT RETURN	COMPLET	E FORMS MA	KE PAYMENT	
Tax Period	Business Information	n			
Susiness Informat	ion				
		Preparer or Firm Pre	paring This Return		
Name	John Doe				
12.0					
•Email	john.doe@ab	occompany.com			
•Email Phone	John.doe@ab 402-555-1111		ext xxxx		
	402-555-1111		and the second s		
Phone OR Cell Phone Check this box	402-555-1111 •(Phone or	xxx-xxx-xxxx Cell Phone is require	ed)		
Phone OR Cell Phone Check this box What da	402-555-1111 •(Phone or	xxx-xxx-xxxx Cell Phone is require mail reminder to file the reminder sent?	ed)	and Address	
Phone OR Cell Phone ☑ Check this box 7 ✓ What da	402-555-1111 (Phone or if you want are te would you like ocation Name and Addre	xxx-xxx-xxxx Cell Phone is require mail reminder to file the reminder sent?	your return	and Address	
Phone OR Cell Phone ☑ Check this box 7 ✓ What da	402-555-1111 (Phone or if you want an e te would you like	xxx-xxx-xxxx Cell Phone is require mail reminder to file the reminder sent?	your return Mailing Name a	and Address	_
Phone OR Cell Phone ☑ Check this box 7 ☑ What da L •Name Doing E	402-555-1111 (Phone or if you want are te would you like ocation Name and Addre	xxx-xxx-xxxx Cell Phone is require mail reminder to file the reminder sent?	your return Mailing Name a Mailing Name :	and Address	_
Phone OR Cell Phone Check this box What da Name Doing E ABC COMPANY	402-555-1111 (Phone or if you want are te would you like ocation Name and Addre	xxx-xxx-xxxx Cell Phone is require mail reminder to file the reminder sent?	Mailing Name : ABC COMPANY	and Address	_
Phone OR Cell Phone Check this box What da Name Doing E ABC COMPANY Legal Name: Street Addres	402-555-1111 (Phone or if you want are te would you like position Name and Addr susiness As (DBA	xxx-xxx-xxxx Cell Phone is require mail reminder to file the reminder sent? ess .):	Mailing Name : ABC COMPANY	and Address	
Phone OR Cell Phone Check this box What da Name Doing E ABC COMPANY Legal Name:	402-555-1111 (Phone or if you want are te would you like position Name and Addr susiness As (DBA	xxx-xxx-xxxx Cell Phone is require mail reminder to file the reminder sent? ess .):	Mailing Name : ABC COMPANY Contact Name :	and Address	
Phone OR Cell Phone Check this box What da Name Doing E ABC COMPANY Legal Name: Street Addres	402-555-1111 (Phone or if you want an exte would you like position Name and Address As (DBA) s (Do not use PO	xxx-xxx-xxxx Cell Phone is require mail reminder to file the reminder sent? ess .):	Mailing Name : ABC COMPANY Contact Name : Mailing Address :	and Address State:	
Phone OR Cell Phone Check this box What da Name Doing E ABC COMPANY Legal Name: Street Addres	402-555-1111 (Phone or if you want an extended you like ocation Name and Address As (DBA) s (Do not use PO	xxx-xxx-xxxx Cell Phone is require mail reminder to file the reminder sent? ess i) : Box) :	Mailing Name a Mailing Name : ABC COMPANY Contact Name : Mailing Address : PO BOX 222	State :	•
Phone OR Cell Phone Check this box What da Name Doing E ABC COMPANY Legal Name: Street Addres City:	402-555-1111 (Phone or if you want an extended you like ocation Name and Address As (DBA) s (Do not use PO	xxx-xxx-xxxx Cell Phone is require mail reminder to file the reminder sent? ess i) : Box) :	Mailing Name a Mailing Name : ABC COMPANY Contact Name : Mailing Address : PO BOX 222 City :	State :	•

- Tax preparer information is required when e-filing Form 10.
- If your location and/or mailing information has changed, click on the "blue links" to update our records.

Save/Next



F

М

O

N

R

D Е M N S

R

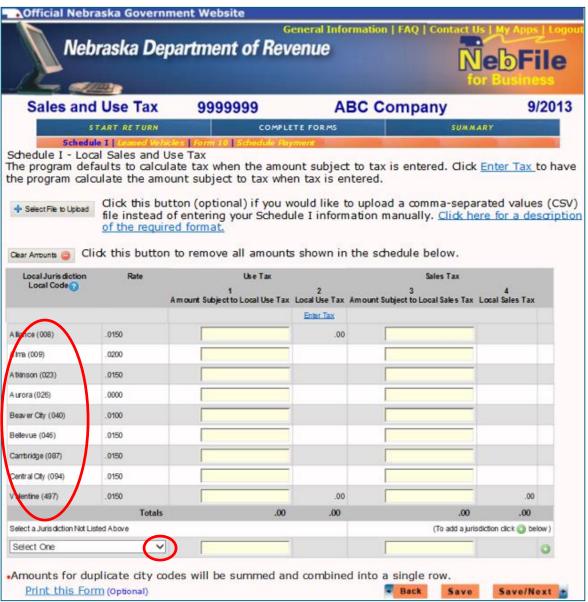
N

O

	ebraska Depa	artment of Re	venue	N	ebFile	•
Sales a	nd Use Tax	9999999	ABC CO	MPANY	9/201	13
STA	RT RETURN	COMPLE	ETE FORMS	MAKE	PAYMENT	
Total Perilon	Business Information	n				
siness Informa	tion	***************************************				
		Preparer or Firm Pr	reparing This Return ?			
Name	John Doe					
	interdential	occompany.com				
Email	John.doe@ab					
	402-555-1111		x ext xxxx			
Email hone PR ell Phone Check this bo	402-555-1111 •(Phone or	xxx-xxx-xxx Cell Phone is requi	red)			
hone IR ell Phone Check this bo	402-555-1111 •(Phone or x if you want an e	xxx-xxx-xxx Cell Phone is requi	red) le your return ?	Aailing Name and A	Address	
hone IR ell Phone Check this bo	402-555-1111 (Phone or x if you want an eate would you like	xxx-xxx-xxx Cell Phone is requi	red) le your return ?		Address	
hone IR ell Phone Check this bo	402-555-1111 (Phone or x if you want an eate would you like cocation Name and Address Business As (DBA	xxx-xxx-xxx Cell Phone is requi	red) le your return ?		Address	
hone R ell Phone Check this bo	402-555-1111 (Phone or x if you want an eate would you like cocation Name and Address Business As (DBA	xxx-xxx-xxx Cell Phone is requi	red) le your return ? Mailing Name	:	Address	
COMPANY Name:	402-555-1111 (Phone or x if you want an eate would you like cocation Name and Address Business As (DBA	xxx-xxx-xxx Cell Phone is requi	le your return ? Mailing Name ABC COMPANY	:	Address	
hone R ell Phone Check this bo V hat deelect Doing I COMPANY Name:	402-555-1111 (Phone or x if you want an eate would you like cocation Name and Addro Business As (DBA	xxx-xxx-xxx Cell Phone is requi	Mailing Name ABC COMPANY Contact Name	:	Address	
COMPANY Name:	402-555-1111 (Phone or ix if you want an eate would you like coation Name and Addrigusiness As (DBA) is (Do not use PO	xxx-xxx-xxx Cell Phone is requirement reminder to file the reminder sent:	Mailing Name ABC COMPANY Contact Name Mailing Addres	:	Address State :	
Phone R ell Phone Check this book Vhat do elect Doing COMPANY Name: t Address	402-555-1111 (Phone or x if you want an eate would you like cocation Name and Addrigusiness As (DBA) ss (Do not use PO	xxx-xxx-xxx Cell Phone is requiremail reminder to fil the reminder sent: ess () : Box) :	Mailing Name ABC COMPANY Contact Name Mailing Addres PO BOX 222	:		

- To have an e-filing reminder sent to the e-mail address shown above, check the box and select a date.
- The e-mail will be sent before the next return is due.
- Paper returns will no longer be mailed to you once you have e-filed.
- Click on the "Save/Next" button to continue.

D
E
M
0
N
S
т
R
A
т
I
0



- This screen is Form 10, Schedule I to report sales and use taxes collected for cities/jurisdictions throughout Nebraska.
- Jurisdictions you have reported collecting sales tax for within the last 12 months will be shown. If one is shown that you have not collected tax for during this tax period, leave that row blank.
- To add additional jurisdictions, click on the down arrow and start typing the jurisdiction name.

D E M O N S

R

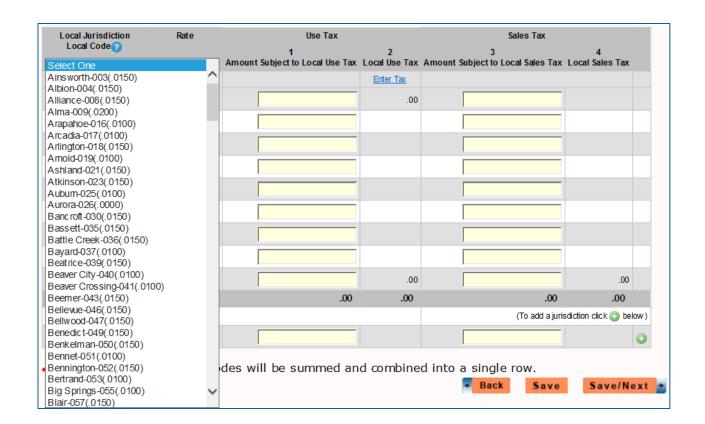
A

T

Ι

Ν

O



- An alphabetical listing of all the cities/jurisdictions which have a local sales tax rate appear.
- Click on one that you would like to add to your list.

E

M

0

N

S

T

R

A

T

0

N o



Once you have chosen a jurisdiction to add, click on the o icon.

Lincoln (285)	.0175		.00		.00
V alentine (497)	.0150		.00		.00
	Totals	.00	.00	.00	.00
Select a Juris diction Not Liste	ed Above			(To add a juris	sdiction click 🕥 below)
Select One	~				O

D Е M Ν S R O N

	aults to calcu			to tax is entered. Click tered.	Enter Tax to I		
Select File to Upload	Click this button (optional) if you would like to upload a comma-separated values file instead of entering your Schedule I information manually. Click here for a descont the required format.						
Clear Amounts 🥥 Clic	dk this buttor	n to remove all amount	s shown in	the schedule below.			
Local Juris diction Local Code	Rate	Use Tax	/	Sales Tax			
Local Code		1 A mount Subject to Local Use Tax	2 Local Use Tax	3 Amount Subject to Local Sales Tax	4 ocal Sales Tax		
			Enter Tax				
Alliance (008)	.0150		.00		.00		
Alma (009)	.0200		.00		.00		
Atkinson (023)	.0150		.00		.00		
Aurora (028)	.0000		.00		.00		
Beaver City (040)	.0100		.00		.00		
Bellevue (046)	.0150		.00		.00		
Cambridge (087)	.0150		.00		.00		
Central City (094)	.0150		.00		.00		
Lincoln (285)	.0175						
Valentine (497)	.0150		.00		.00		
	Totals	.00	.00	.00	.00		

- The program defaults to enter the Amount Subject to Local Tax, and then calculates the tax automatically.
- Be sure to enter the amounts of sales in the correct columns –
 notice that the Amount Subject to Local **Use Tax** (net taxable
 sales for each jurisdiction) is on the left side, and the Amount
 Subject to Local **Sales Tax** is on the right.

D	
E	
M	
0	
N	
S	
т	
R	
A	
т	
I	

	ults to calcu			t to tax is entered. Click	Enter Tax to h		
Click this button (optional) if you would like to upload a comma-separated values (of the instead of entering your Schedule I information manually. Click here for a description of the required format.							
Clear Amounts 🖨 Clic	k this buttor	n to remove all amounts	shown in	the schedule below.			
Local Juris diction Local Code	Rate	Use Tax		Sales Tax			
		1 Amount Subject to Local Use Tax	2 Local Use Tax	3 Amount Subject to Local Sales Tax	4 Local Sales Tax		
			Enter Tax				
Alliance (008)	.0150		.00		.00		
Alma (009)	.0200		.00		.00		
Atkinson (023)	.0150		.00		.00		
Aurora (028)	.0000		.00		.00		
Beaver City (040)	.0100		.00		.00		
Bellevue (048)	.0150		.00		.00		
Cambridge (087)	.0150		.00		.00		
Central City (094)	.0150		.00		.00		
Lincoln (285)	.0175						
Valentine (497)	.0150		.00		.00		
	Totals	00	00	00	00		

 Click on either of the "Enter Tax" links to be able to enter the actual local sales and use tax amounts you collected for each jurisdiction.

Bloomfield (058) .0100	A mount Subject to Local Use Tax Enter Amount	Local Use Tax	3 A mount Subject to Local Sales Tax	Local Sales Tax
Bloomfield (058) .0100	Enter A mount	.00	T T	/
Bloomfield (058) .0100		.00		
			100.00	1.5
		.00		.0
Clearw ater (105) .0150				
Columbus (110) .0150				
Creighton (123) .0100				
Fairfield (180) .0150				
Grand Island (210) .0150				
Hartington (228) .0100				

• If you decide you would like to enter the amount subject to tax, click on the "Enter Amount" link to switch back to the default.

D

E

M

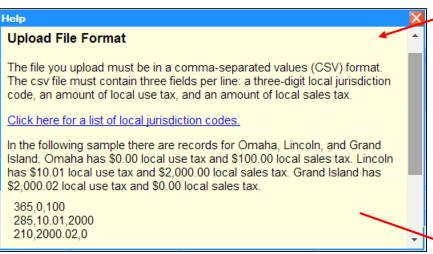
N

S

R



Click this button (optional) if you would like to upload a comma-separated values (CSV) file instead of entering your Schedule I information manually. Click here for a description of the required format.



 Click on the description link for helpful information on how to upload a file to this Schedule I screen.

Jurisdiction Code	Jurisdiction	Rate	Effective Date
003	Ainsworth	.015	04/01/2008
003	Ainsworth	.010	04/01/1993
004	Albion	.015	10/01/2006
004	Albion	.010	07/01/1998
008	Alliance	.015	04/01/2002
008	Alliance	.000	07/01/2000
008	Alliance	.010	04/01/1989
009	Alma	.020	04/01/2013
009	Alma	.015	04/01/2011
009	Alma	.010	10/01/1998
016	Arapahoe	.010	04/01/2007
017	Arcadia	.010	04/01/2011
018	Arlington	.015	04/01/2013
019	Arnold	.010	01/01/2007
021	Ashland	.015	10/01/2011
021	Ashland	.010	10/01/1992
023	Atkinson	.010	10/01/2003
023	Atkinson	.005	04/01/1999
025	Auburn	.010	10/01/2000
825	Auburn	.015	10/01/1998
025	Auburn	.010	10/01/1993
026	Aurora	.000	10/01/2012
026	Aurora	.010	10/01/2008
030	Bancroft	.010	10/01/2012
035	Bassett	.010	10/01/2000
037	Bayard	.010	07/01/1991
039	Beatrice	.015	04/01/1993
039	Beatrice	.010	04/01/1987
040	Beaver City	.010	07/01/2005
043	Beemer	.015	10/01/2012
046	Bellevue	.015	04/01/1987
046	Bellevue	.010	01/01/1975
050	Benkelman	.015	04/01/2009
051	Bennet	.010	10/01/2006
052	Bennington	.015	04/01/2013
052	Bennington	.010	04/01/1991
053	Bertrand	.010	10/01/2002
055	Big Springs	.010	10/01/2000
057	Blair	.015	04/01/2003
057	Blair	.010	10/01/1998
057	Blair	.000	04/01/1996
057	Blair	.005	04/01/1993
058	Bloomfield	.010	10/01/1998
060	Blue Hill	.010	04/01/1997
066	Brainard	.010	10/01/2010
068	Bridgeport	.010	10/01/1989
072	Broken Bow	.015	01/01/2007

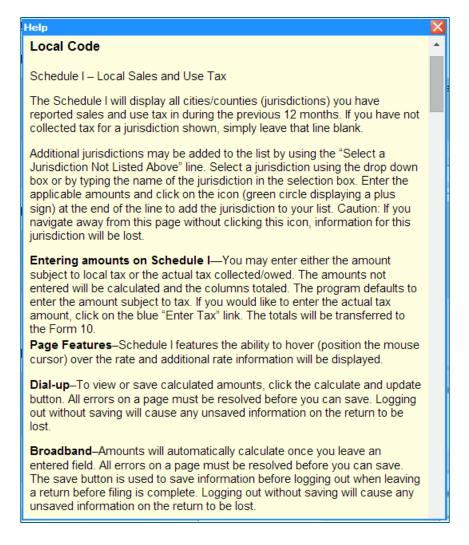
Local Jurisdiction Rate Use Tax Sales Tax

Local Code

1 2 3 4

Amount Subject to Local Use Tax Local Use Tax Amount Subject to Local Sales Tax Local Sales Tax

Click on the icon for more information on Local Codes and how to fill out the table.



D

F

M

R

Local Juris diction Use Tax D Rate Local Code Amount Subject to Local Local Use Tax Use Tax E Enter Amount Alliance (008) .0150 1,402.00 M Alma (009) .0200 Atkinson (023) .0150 O Aurora (028) .0000 Beaver City (040) .0100 N Bellevue (046) .0150 Cambridge (087) .0150 S Central City (094) .0150 Lincoln (285) .0175 1,200.00 Valentine (497) .0150 Totals 2,602.00 Select a Jurisdiction Not Listed Above R V Select One Print this Form (Optional)

.00 .00 .00 .00 .00 .00 .00 .00 .00 3,814.67 57.22 .00 .00 .00 .00 21.00 .00 .00 42.03 4,356.67 65.35 (To add a jurisdiction click (3) below) Amounts for duplicate city codes will be summed and combined into a single row. Save/Next - Back Save

21.03

Sales Tax

542.00

Local Sales Tax

8.13

Amount Subject to Local

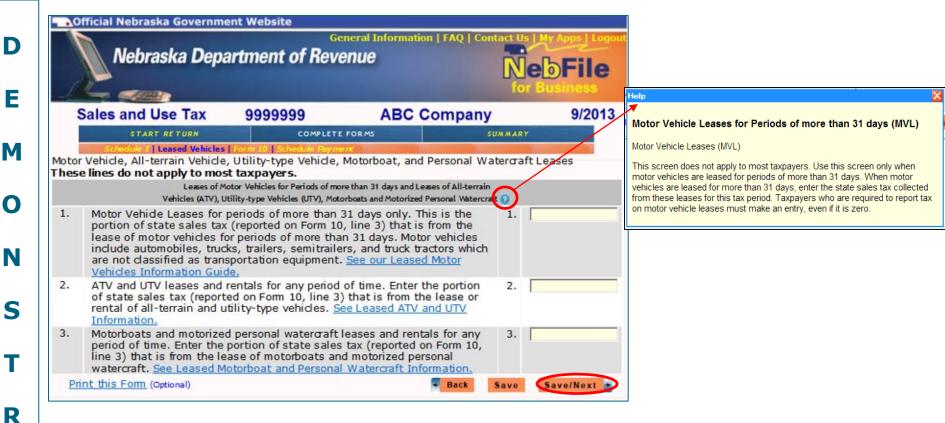
Sales Tax

Once you have entered all the amounts in the table, you may print a sample Form 10, Schedule I of what you have entered.

O

Nebraska Department of REVENUE www.revenue.ne.gov	BRASKA SCHE	EDULE I	- Local Sales	and U	Jse FORM
Name as Shown on form ABC COMPANY			Nebr. I.D. Number 99999	Та	x Period 5/2017
City	Code	Rate	Use Tax		Sales Tax
Battle Creek	036	0.0150	0.0	0	1.50
1 Total of amounts entered (Line 5, Form 10)	I in Use Tax column		0.0	0	
2 Total of amounts entered	I in Sales Tax column (Lir	ne 6, Form 10)		2	1.50
0,					
	SKA SCHEDULE I - MVL				
To be complete	ed by retailers who are leasing (2) ATVs or UTVs; or (3) n		les to others for periods of torized personal watercraft		31 days;
1 Enter the amount of state leases (more than 31 day	sales tax included on Fors) of motor vehicles (see	rm 10, line 3, ti instructions)	hat was reported on lon	g-term 1	
2 Enter the amount of state or rentals of all-terrain and	sales tax included on Fo d utility-type vehicles (see	rm 10, line 3, to instructions).	hat was reported on all	leases 2	
3 Enter the amount of state or rentals of motorboats a			nat was reported on all	leases 3	

- You may open or save the Schedule I PDF document.
- Close the window once you are done with this document.



The motor vehicle leases information does not apply to most taxpayers.

- It is not necessary to make an entry on this page unless you lease motor vehicles to others for periods of more than 31 days.
- If there are records to show that you lease motor vehicles to others for periods of more than 31 days, you are required to make an entry on this page, even if you have nothing to report for this processing period.
- Click the "Save/Next" button.

D Е M N S R O

	Nebraska Depa		General Information FA V ENUE		File
	Sales and Use Tax	9999999	ABC Com	pany	9/2013
	START RETURN	COMPLE	TE FORMS	SUMMARY	
_ i		rm 10 Schedule Pav	ment		
Form	Click here to	use the workshee	et for lines 1, 2, and 4	1 (Optional)	
	Nei	oraska and Local Sales and	d Use Tax Return - Form 10 🕡		
1.	•Gross sales and services			1.	
2.	 Net Taxable sales 			2.	
3.	Nebraska sales tax (line 2 n	nultiplied by 0.05	5)	3.	.0
4.	Nebraska use tax (amount s	subject to use tax	multiplied by 0.055)	4.	
5.	Local use tax (From Schedul	e I)		5.	42.0
6.	Local sales tax (From Sched	ule I)		6.	65.3
7.	Total Nebraska and local sa	les tax (line 3 plu	ıs line 6)	7.	65.3
8.	Sales tax collection fee (line \$75.00 per location)	7 multiplied by	0.025; Maximum allo	wed 8.	1.6
9.	Sales tax due (line 7 minus	line 8)		9.	63.7
10.	Total Nebraska and local us	e tax (line 4 plus	line 5)	10.	42.0
11.	Total Nebraska and local sa	les and use tax (I	line 9 plus line 10)	11.	105.7
12.	Previous balance with applic received through	able interest at 3	3.0% per year and pa	yments 12.	
13.	BALANCE DUE (line 11 plus	or minus line 12).	. Pay in full with retu	m 13.	105.7
	 Please dick Save/Next to re Your return has not been file 			er.	
Pri	nt this Form (Optional)		₹ Ba	save !	Save/Next

- All of the Schedule I information you entered on previous screens appears here on this Form 10 screen. Lines 1, 2, and 4 are lines that you enter on this screen. To make changes to the items shown in **grey**, you must go back to the appropriate Schedule.
- You may enter this information yourself, or use the Worksheet to help you calculate these amounts.

D
E
M
0
N
S
Т
R
A
Т
Ι
0

						Close and Return to Form 10
Nebra	aska Ne	t Ta	xable Sales and	Use Tax Worksheets		
				Net Taxable Sale	s Worksheet	
1.	Gross	Sale	s and Services i	in Nebraska <u>[1-007]</u> Line 1, F	Form 10	
	411.01	*/* DI	E EVENDTIONS	AND DEDUCTIONS FROM ORS	266.641.56	
	ALLOV	VABL		AND DEDUCTIONS FROM GRO xable services as shown in R		
		В.		sold for resale as shown in F		
	(H)	C.		_		
				pt purchasers as shown in Re		
	+	D.		ot items as shown in Regulat		
	±	Ε.		as shown in Regulation [1-0		
				mptions as shown in Regulat		
	+	G.		e deductions. Click here for a d the applicable regulations	a list of allowable	
		н.	Subtotal of all	allowable exemptions and de	eductions [A through G]	
2.	Net Ta	axab	le Sales (Line 1	minus Line H) Line 2, Form 1	0	
				Nebraska Use Ta	v Worksheet	
				[Guide] [Re		
1.	Cost	of ite	ms and taxable	services purchased for use i	n Nebraska on which	
			ot paid			
2.	Cost	of ite	ms withdrawn f	rom inventory for personal or	business use	
3.	Total	amo	unt subject to N	lebraska use tax (line 1 plus	line 2)	
4.	Nebra: 10)	ska ı	use tax (line 3 n	nultiplied by the rate identifie	d on line 3 of Form	
5.	Credit	for	tax paid to othe	r states on items in line 4		
6.	Nebra	ska ı	use tax due (line	e 4 minus line 5). Line 4, Fom	n 10	
M	ove value	es be	low to Form 10			
For	m 10, L	ine 1	Form 10, Lin	e 2 Form 10, Line 4		
С	reate PD)F to	Print or Save	Close and Return to Form 10		

- The worksheet is in two parts: Net Taxable Sales Tax, and Nebraska Use Tax.
- Click on the ticons to display additional information and links to more specific regulations and guides (see the next slide).

D	
E	
M	
0	
N	
S	
т	
R	
A	
т	
I	
0	

				Close and Return to Form 10
Nebra	aska Net	Тах	able Sales and Use Tax Worksheets	
			Net Taxable Sales Worksheet	
1.	Gross Sa	ales	and Services in Nebraska [1-007] Line 1, Form 10	
			EXEMPTIONS AND DEDUCTIONS FROM GROSS SALES	
	± A	١.	Sales of nontaxable services as shown in Regulation [1-012]	
	В	3.	Sales of items sold for resale as shown in Regulation [1-013]	
		.	Sales to exempt purchasers as shown in Regulation [1-012]	
			 Educational institutions with a Nebraska exemption number (Reg-1-092) (Guide) Native American Indians living on an Indian reservation or a Native American Indian Tribal Council when the sale is within the boundaries of an Indian Reservation (Reg-1-012.02C(22)) (Guide) Nebraska governmental units (Reg-1-093) (Guide) Nonprofit organizations with a Nebraska exemption number (Reg-1-090) (Guide) NOTE: Most nonprofit organizations are NOT exempt from sales tax. Religious organizations with a Nebraska exemption number (Reg-1-091) (Guide) U.S. Government, its agencies, and federal corporations (Reg-1-072) (Guide) 	
	+ D).	· · · · · · · · · · · · · · · · · · ·	
			Exempt Sellers as shown in Regulation [1-012]	
			Use-based exemptions as shown in Regulation [1-012]	
	 G	i.	Other allowable deductions. Click here for a list of allowable deductions and the applicable regulations	
	Н	1.	Subtotal of all allowable exemptions and deductions [A through G]	
2.	Net Tax	able	e Sales (Line 1 minus Line H) Line 2, Form 10	

- Click on the

 icon to collapse down the detailed information shown.
- When you are done with the worksheet, click on the "Close and Return to Form 10" button.

D E M N S R O

Move values below to Form 10

Form 10, Line 1 Form 10, Line 2 Form 10, Line 4

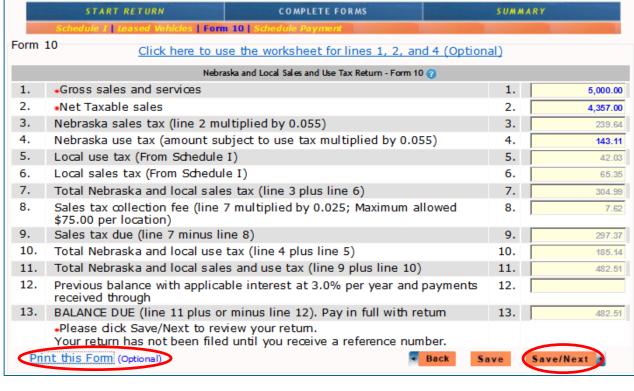
Create PDF to Print or Save Close and Return to Form 10

- At the bottom of the worksheet, you may:
 - Move the values entered on the worksheet to lines 1, 2, and 4 of Form 10 by clicking the "Move values below to Form 10" button;
 - Print or save the worksheet; or
 - Choose to close the worksheet and return to Form 10 without moving the entered values.

NOTE: To retain a copy of this worksheet, you must **print or save from this screen**. It will not be available at the end of filing.

D E M N S R

O



- Enter your total Nebraska gross sales and services on line 1.
- Enter the total Amount Subject to state and local **Sales Tax** on line 2. The line 3 amount is automatically calculated.
- From Schedule I, multiply the total Amount Subject to state **Use Tax** by 0.55 and enter the result on line 4.
- You have not submitted your return at this time. You will have an opportunity to print the completed Form 10 after receiving your reference number.
- When you are finished, click on the "Save/Next" button.

REVENUE	Nebraska and Local	Sales and Use Tax Return	10
Tax Cat. Nebr. I.D. No. 1 99999		Reference No.: 018002421693 Date Filed: Thu, Jun 27, 2017 11:46: Scheduled Payment Amount: \$482.5 Scheduled Payment Date: Thu, Jun 2	1
88888	Due Date: 05/22/2017		
NAME AND LOCAT	TION	NAME AND MAILING ADDRESS	
ABC COMPANY 555 MAIN STR		ABC COMPANY 555 MAIN STREET	
SOMEWHERE, I	NE 99999	SOMEWHERE, NE 99999	
	business has permanently closed, has bee ply for their own sales tax permit.	n sold to someone else, or your permit is no lo	onger needed.
1 Gross sales and se	rvices	1	5,000
2 Net taxable sales		2	4,357
	(line 2 multiplied by .055)		239
		4 2 2 2 2 2 2 2	
5 Local use tax from	Nebraska Schedule I	5 42.03	
6 Local sales tax from	n Nebraska Schedule I	6	65
7 Total Nebraska and	d local sales tax (line 3 plus line 6)	7	304
8 Sales tax collection per location)	fee (line 7 multiplied by .025; Maxim	um allowed \$75.00	7
9 Sales tax due (line		9	297
	d local use tax (line 4 plus line 5)	10	185
	d local sales and use tax due (line 9 p	44	482
	oriocal sales and use tax due (line 9 p vith applicable interest at 3.0% per ye	and an investor	
received through	no approximo mores aco. o vi per ye	ar and payments 12	
42 DAI ANGE DUE "	no 44 also as minus line 400 Decite		482
Under penalties of law, I ded	ne 11 plus or minus line 12). Pay in fi lare that, as a taxpayer or preparer I have exa	mined this return, including accompanying schedu	
the best of my knowledge an	nd belief, it is correct and complete.		
_	John Doe	john.doe@abccompany.co	om
Preparer	Preparer Name	Preparer Email	
Information	402-555-1111 Phone Number	Cell phone	
mormation	Priorie Number	Celi prione	

E

M

0

N

S

R

A

0

D E M 0 N S R

٦	Г	
J	L	
Π	_	

N	0 /-
	8/7

- Official Nebraska Governm	ent Website	7 1 1 1 1 1 1 1 1 1 1 1 1 1 1 1 1 1 1 1	***	
Nebraska Dep	artment of Rev	eneral Information P nue	ı FAQ Contac	NebFile for Business
Sales and Use Tax	9999999	ABC C	ompany	9/2013
START RETURN	COMPLET	FORMS		SUMMARY
Schedule I Leased Vehicles For				
	Schedule	Payment		
Electronic Funds Withdrawal (EFW)				
	Electronic Funds W	thdrawal (EFW)		
 Schedule an electronic pathe banking information Do not duplicate your paths Use ACH credit, credit caths 	below, your electr yment using anot	onic payment ner method.	will be sch	eduled.
The total balance due is: \$482.51				
Scheduled Payment Amount	482.51			
Scheduled Payment Date	06/27/2017			
Routing Number				
Account Number				
Retype Account Number				
Type of Account	Checkir	g O Savir	ngs	
Account Holder Type	O Consun	ner 🖲 Busir	ness	
☐ Check this box if this the United States.	payment is comir	g from a ban	k account o	utside
Debit Fraud Filter				
If your bank account has a debi ID. This will allow the bank to h without being retumed for unau related to Department payment	nonor your paymenthorized debit. Yo	nt to the Neb	raska Depar	tment of Revenue
Please click Save/Next to review Your return has not been filed un		eference num	ber.	
			- Back	Save Save/Next

You have now completed the Form 10 information and may pay your total balance due from this EFW screen.

Е

M

0

N

S

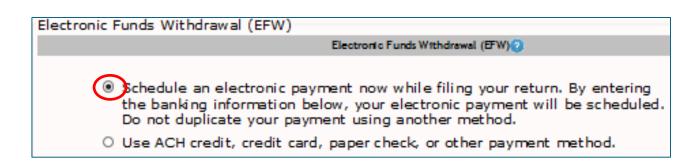
R

A

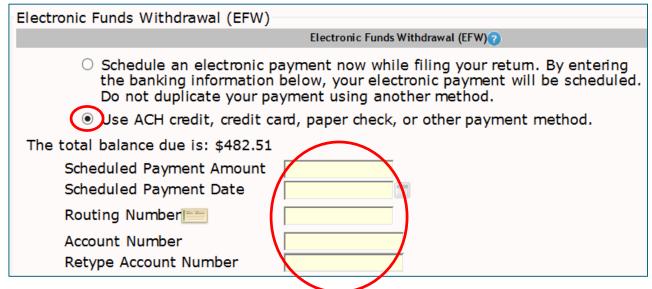
Т

I

O



- The system defaults to you paying the amount of taxes that are due during this session. You can change the amount you are paying and the date you pay on this screen.
- If you would like to pay using some other method, click on the "Use ACH credit, etc." button. All payment information is cleared from the yellow boxes.



E

M

0

N

S

T

R

A

T

Ι

Ν

0

The total balance due is: \$482.51								
Scheduled Payment Amount Scheduled Payment Date			482.51 7/201					
Routing Number 💳	-00	•0	J	une, 20	H7	>	20	x
Account Number		Sun	Mon	Tue	Wed	Thu	FrI	Sat
Retype Account Number	22	28	29	30	311	1	2	3
	23	4	5	6	7	8	9	10
Type of Account	24	11	12	13	14	15	16	17
Account Holder Type	25	18	19	20	21	22	23	24
☐ Check this box if this	28	25	26	27	28	29	30	1
the United States.	27	2	3	4	5	6	7	8
	06/27	2017	Clean				T	day

- The program automatically selects today's date.
- If you would like to pick another date, click the icon, and click on the date in the calendar.
- Greyed out dates are not available to make your payment.

M

0

N

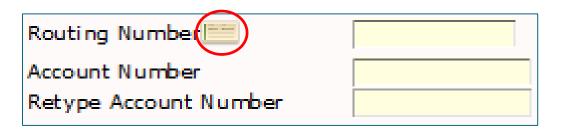
3

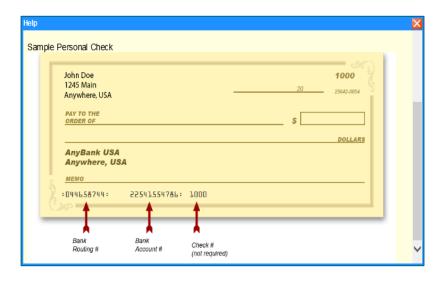
R

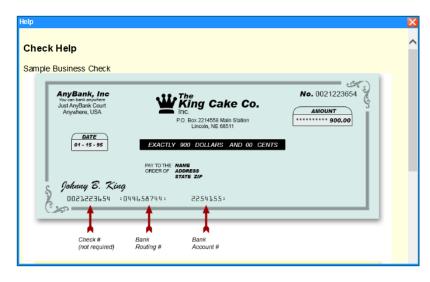
т

Ι

N







 By clicking on the icon, sample business and personal checks are displayed showing where to get the routing and account numbers for your bank.

D E M N S R O N

- The program assumes your account is a checking account. You may change it to a savings account by clicking the other radio button.
- Check the box if your bank account is outside of the United States.
 If so, you will not be able to make a payment from this account.

Е

M

O

N

S

I

R

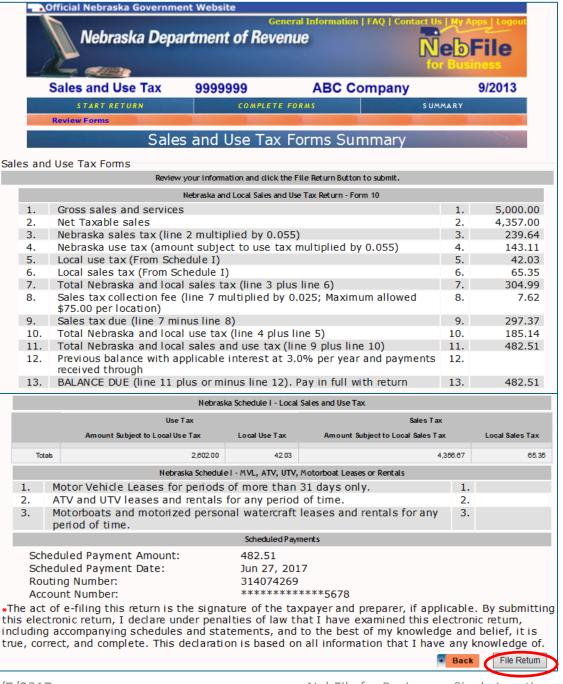
A

Ν

Schedule I Leased Vehicles Form 20 Schedule Payment Schedule an electronic payment now while filing your return. By entering the banking information below, your electronic payment will be scheduled. Do not duplicate your payment using another method. Use ACH credit, credit card, paper check, or other payment method. Scheduled Payment Amount 482.51 Scheduled Payment Date 06/27/2017 Routing Number 314074269 Account Number 314074269 Account Number Scheduled Payment is coming from a bank account outside the United States. Scheduled Payment is coming from a bank account outside the United States. Scheduled Payment is coming from a bank beauthout outside the United States. Scheduled Payment is coming from a bank account outside the United States. Scheduled Payment is coming from a bank account outside the United States. Scheduled Payment is coming from a bank account outside the United States. Scheduled Payment is coming from a bank account outside the United States.	SE aus	artment of Reve				NebFile for Business
Schedule I Leased Volvicles Form 10 Schedule Payment Schedule Payment Tronic Funds Withdrawal (EFW) Electronic Funds Withdrawal (EFW)? Schedule an electronic payment now while filing your return. By entering the banking information below, your electronic payment will be scheduled. Do not duplicate your payment using another method. Use ACH credit, credit card, paper check, or other payment method. total balance due is: \$482.51 Scheduled Payment Amount	Sales and Use Tax	9999999		ABC Co	mpany	9/201
Schedule Payment Onic Funds Withdrawal (EFW) Electronic Funds Withdrawal (EFW)? Schedule an electronic payment now while filling your return. By entering the banking information below, your electronic payment will be scheduled. Do not duplicate your payment using another method. Use ACH credit, credit card, paper check, or other payment method. O Use ACH credit, credit card, paper check, or other payment method. Scheduled Payment Amount 482.51 Scheduled Payment Date 06/27/2017 Routing Number 314074269 Account Number 314074269 Account Number Scheduled Payment Ochecking Savings Account Holder Type Consumer Business Check this box if this payment is coming from a bank account outside the United States. Bit Fraud Filter fyour bank account has a debit filter, you must tell your bank to add the 9NEBTAXPAY D. This will allow the bank to honor your payment to the Nebraska Department of Perenular thout being returned for unauthorized debit. Your bank should retain any other company				AS .		SUMMARY
Schedule an electronic payment now while filing your return. By entering the banking information below, your electronic payment will be scheduled. Do not duplicate your payment using another method. Use ACH credit, credit card, paper check, or other payment method. total balance due is: \$482.51 Scheduled Payment Amount 482.51 Scheduled Payment Date 06/27/2017 Routing Number 314074269 Account Number 678 Retype Account Number Scheduled Payment is coming from a bank account outside the United States. bit Fraud Filter f your bank account has a debit filter, you must tell your bank to add the 9NEBTAXPAYY D. This will allow the bank to honor your payment to the Nebraska Department of Devenue without being returned for unauthorized debit. Your bank should retain any other company	Schedule 1 Leased Vehicles Fori			ment		
Schedule an electronic payment now while filing your return. By entering the banking information below, your electronic payment will be scheduled. Do not duplicate your payment using another method. Use ACH credit, credit card, paper check, or other payment method. total balance due is: \$482.51 Scheduled Payment Amount		Schedule	47	IIICIIC		
Schedule an electronic payment now while filing your return. By entering the banking information below, your electronic payment will be scheduled. Do not duplicate your payment using another method. Use ACH credit, credit card, paper check, or other payment method. total balance due is: \$482.51 Scheduled Payment Amount	ronic Funds Withdrawal (EFW)					
the banking information below, your electronic payment will be scheduled. Do not duplicate your payment using another method. Use ACH credit, credit card, paper check, or other payment method. Scheduled Payment Amount Scheduled Payment Date Routing Number Routing Number 314074269 Account Number Type of Account Account Number Checking Savings Account Holder Type Consumer Business Check this box if this payment is coming from a bank account outside the United States. Bit Fraud Filter Fyour bank account has a debit filter, you must tell your bank to add the 9NEBTAXPAYY D. This will allow the bank to honor your payment to the Nebraska Department of Perencuithout being returned for unauthorized debit. Your bank should retain any other company		Electronic Funds Wit	naraw	al (EFW)		
Routing Number Account Number Retype Account Number Type of Account Checking Checking Consumer Business Check this box if this payment is coming from a bank account outside the United States. Beit Fraud Filter If your bank account has a debit filter, you must tell your bank to add the "9NEBTAXPAY" in Johns will allow the bank to honor your payment to the Nebraska Department of Devenue without being returned for unauthorized debit. Your bank should retain any other company	total balance due is: \$482.51 Scheduled Payment Amount	482.51				
Account Number Retype Account Number Type of Account Account Holder Type Consumer Check this box if this payment is coming from a bank account outside the United States. Check this box if this payment is coming from a bank account outside the United States. Check this box if this payment is coming from a bank account outside the United States. Check this box if this payment is coming from a bank account outside the United States. Check this box if this payment is coming from a bank account outside the United States. Check this box if this payment is coming from a bank account outside the United States. Check this box if this payment is coming from a bank account outside the United States. Check this box if this payment is coming from a bank account outside the United States. Check this box if this payment is coming from a bank account outside the United States. Check this box if this payment is coming from a bank account outside the United States.	CONTRACTOR OF THE STATE OF THE	06/27/2017				
Retype Account Number Type of Account Ochecking Savings Account Holder Type Consumer Business Check this box if this payment is coming from a bank account outside the United States. Bebit Fraud Filter If your bank account has a debit filter, you must tell your bank to add the "9NEBTAXPAY" of Porchu without being returned for unauthorized debit. Your bank should retain any other company	Routing Number	314074269				
Type of Account O Checking Savings Account Holder Type Consumer Business Check this box if this payment is coming from a bank account outside the United States. Bebit Fraud Filter If your bank account has a debit filter, you must tell your bank to add the SNEBTAXPAY ID. This will allow the bank to honor your payment to the Nebraska Department of Perchu without being returned for unauthorized debit. Your bank should retain any other company	The state of the s					
Account Holder Type	Retype Account Number	*****5678				
Check this box if this payment is coming from a bank account outside the United States. ebit Fraud Filter If your bank account has a debit filter, you must tell your bank to add the 9NEBTAXPAY ID. This will allow the bank to honor your payment to the Nebraska Department of Payenu without being returned for unauthorized debit. Your bank should retain any other company		Checkin	g	Saving	S	
the United States. ebit Fraud Filter If your bank account has a debit filter, you must tell your bank to add the 9NEBTAXPAY ID. This will allow the bank to honor your payment to the Nebraska Department of Payenu without being returned for unauthorized debit. Your bank should retain any other company	Account Holder Type	O Consum	er	Busine	SS	
If your bank account has a debit filter, you must tell your bank to add the "9NEBTAXPAY" ID. This will allow the bank to honor your payment to the Nebraska Department of Poweniu without being returned for unauthorized debit. Your bank should retain any other company		payment is comin	g fro	m a bank	account o	utside
ID. This will allow the bank to honor your payment to the Nebraska Department of Perenu without being returned for unauthorized debit. Your bank should retain any other company	Debit Fraud Filter					
	ID. This will allow the bank to h without being returned for unau	onor your paymen thorized debit. Yo	t to	the Nebra	ska Depar	tment of Pever
	our return has not been filed unt					

- Be sure that you (or your tax preparer) have added the Nebraska
 Department of Revenue's company ID so that your bank will allow a
 debit from your account to pay your sales and use tax balance.
- When you are finished entering your payment information, click on the "Save/Next" button.





- Once the "File Return" button is clicked, your return has been filed.
- Changes may be made to the return and the payment may be cancelled until the due date.
- If you make changes to a filed return, you must click the "File Return" button again to receive a new reference number.
- After the due date, no changes can be made to a filed return using this program. You must file a paper Form 10 to amend.



E

M

0

N

S

T

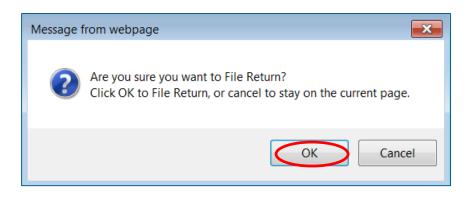
R

A

Т

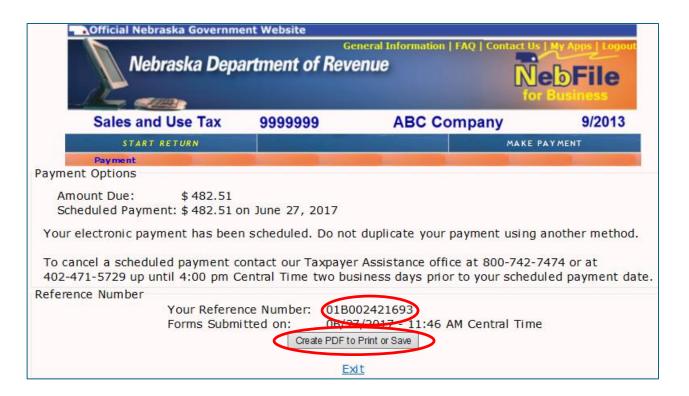
Ш

N



 Click on the "OK" button to file your return and receive a reference number.





- Getting a Reference Number is the only thing that confirms that you have successfully filed and paid your sales and use tax obligation for this tax period.
- You may save or print by clicking on the "Create PDF to Print or Save" button.



Print or save this copy of

Form 10 for your records.

Your PIN is located below

The Reference Number

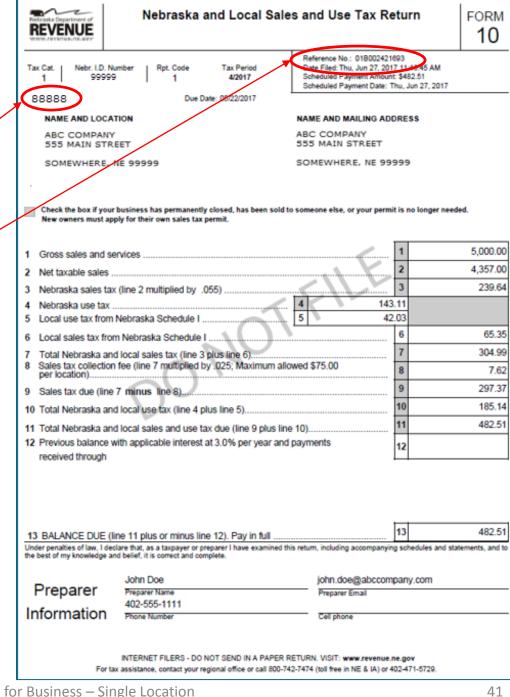
this return with the

confirms successful filing of

the Tax Cat.

Department.

8/7/2017



Е

M

0

N

S

T

R

A

T

Ι

0

N

Congratulations!

You have now successfully filed your state & local sales and use taxes!

If you still have questions, call 800-742-7474 or 402-471-5729 for assistance.



Good Life. Great Service.

DEPARTMENT OF REVENUE